JX 2-170 Q10 NT20 (Ex)



Electric - Qmax 45 m³/h - 750 l/min (198 USgpm) - Hmax 37 m (121 ft) Code on request



Indicative picture of the product

Product Data

Suction port

Threaded - 2" ISO 228 (BSP)

Delivery port

Threaded - 2" ISO 228 (BSP)

45 m³/h - 750 l/min (198 USgpm)

37 m (121 ft)

Solids handling

13 mm (0.5 ")

Motor power

4 kW - 5,5 HP

Motor type

IEC standard

Cast iron frame

Motor brand

CEMP

Weight

Benefits

4) Wear plate

impeller

front to the impeller

5) Easy maintenance

1) Rapid self-priming

3) Semi-open impeller

2) High resistance

139 kg (306 lb)

Close-coupled self-priming centrifugal pump with electric motor

Characteristics

The J series self-priming centrifugal pumps are used in applications where a rapid priming capacity is required from demanding suction heights combined with the ability to transfer and manage polluted fluids, dirty and abrasives with suspended large diameter solids. The system is based on an inspectable pump casing which also acts as a water tank allowing a first quick priming without auxiliary systems, simplifying management of the system and reducing the time for maintenance. Within the physically permitted suction height limits, J pumps are a more comfortable and reliable solution than submersible pumps and vertical submersed impeller pumps. JX pumps include a thermocouple for back-sealing quench fluid temperature measurement. The pumping units in accordance with Directive 2014/34 / EU, have the following identification marking:



Applications

Industry:

clean, dirty, sandy, muddy, neutral, alkaline, acidic liquids; low viscous petroleum products, solvents even if dirty; milk of lime, caustic soda; washing, cooling, recirculation, smoke scrubbing.

Treatment:

pumping polluted corrosive wastewater containing sand, mud or solids in suspension; dosing neutralizing liquids; pumping out settled sludge.

loading and unloading; bilge pumping; washing, firefighting, stripping, sanitary duty and circulation.

Agriculture:

Without foot valve up to a height of 7.5 m (24.5 ft)

To abrasive liquids which are turbid and sandy

Easily replaceable stainless steel wear plate,

Removable front cover for direct access to the

High thickness casting impact resistant

surface irrigation; liquid manure oxygenation; transfer and spraying liquid manure or fertilizers; distribution of liquid animal feed; transfer of wine must; washing.

Varisco S.r.I. has certified its Quality, Environment and Safety Management System in accordance with the requirements of the international standard ISO 9001-14001-45001, recognized by the Lloyd Register.

JX 2-170 Q10 NT20 🖎



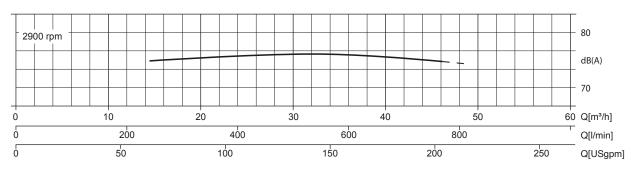
PERFORMANCE CURVES

Test according to UNI EN ISO 9906 standard - level 2B Test liquid: clean water, density 1.000 kg/m³ Spherical solids handling: D.13 mm (0.5 ")

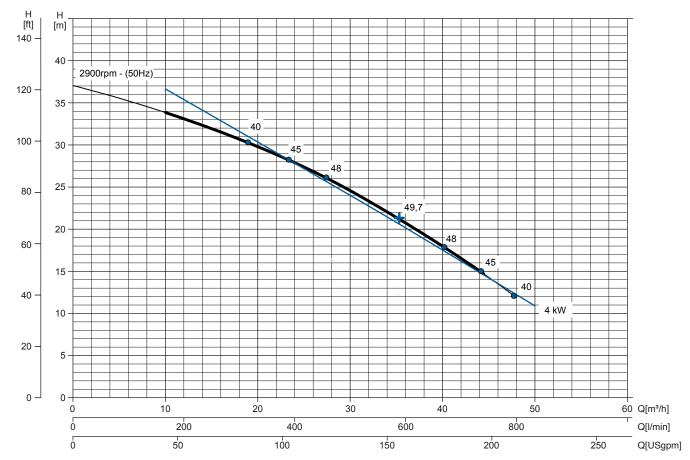
Priming time (2,900 rpm): **26s from 1,5 m (5 ft)** Installed power: **4 kW - 5,5 HP (2900 rpm)**

Noise Curve

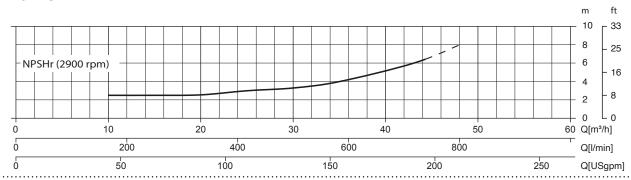
dB(A)=max noise level at 1 m



Multiple Speed Curve



NPSHr Curve



JX 2-170 Q10 NT20 🖾



TECHNICAL DATA

_		
п	 100	-
_	 	11

Pump model	J2-170		
Qmax [2,900 rpm]	45 m³/h - 750 l/min (198 USgpm)		
Hmax [2,900 rpm]	37 m (121 ft)		
Suction port	Threaded - 2" ISO 228 (BSP)		
Delivery port	Threaded - 2" ISO 228 (BSP)		
Impeller type	Semi-open, 3 vanes		
Solids handling	13 mm (0.5 ")		
Casing	EN 1561 EN-GJL-200 cast iron + zinc anodes		
Impeller	ASTM A351 CF3M stainless steel		
Wear plate	ASTM A351 CF3M stainless steel		
Non-return valve	Check-valve, FKM		
Shaft	SAF 2205 stainless steel		
Mechanical seal	Silicon carbide / Silicon carbide		
Elastomers	FKM		
Lubrification	Liquid		
Thermocouple	"J" type - Temperature range from 0° up to 300°C		
Oiler	Glass - Capacity 140 cc		

Motor

Mains supply (Three-phase)	220 VD/380 VY 230 VD/400 VY ± 5% ± 5%		240 VD/415 VY ± 5%	
Frequency (Nominal speed)	50 Hz ± 2% / 2,900 rpm			
Absorbed current	7,5 A (Y)	7,27 A (Y)	7,03 A (Y)	
Starting Current Is/In	7.4	7.7	8	
Efficiency (100%)	88,1% (IE3)	88,1% (IE3)	88,1% (IE3)	
Model	CEMP			
Standards		IEC 60034-1		
Construction cast iron, TEFC				
Mounting arrangement		IM 2101 B34		
No. poles	2			
Rated power	4 kW - 5,5 HP			
Degree of protection	Ex-db IIB T4 Gb / IP55			
Markings	CE			
Insulation class/Temperature	F/80°K			
Duty type	Continuous - S1			
Temperature sensors	rature sensors PTC, available as option			

Arrangement

Model	Close-coupled N	
Dimensions	357 x 805 x 475 mm (14 x 31 x 18")	
Coating	Polyurethane enamel, average thickness of 100 μm	
Color	RAL 5010 blue (standard)	
Features	Close-coupled with rigid coupling "N"	
Height connection	0,3 m (12")	

Optionals

Flanged ports DN50 PN16 EN1092-1 Type B	cod. 10042790
Flanged ports 2" ANSI B16.1 Class 125 R.F.	cod. 10042826

Weight

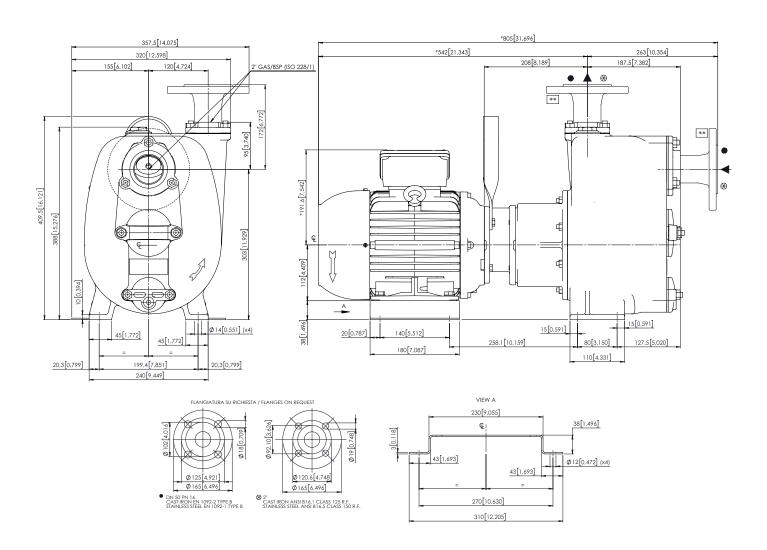
Ne	et weight	139 kg (306 lb)

JX 2-170 Q10 NT20 🖎



DIMENSIONS

mm [in]



PACKAGING DIMENSIONS

Dimensions

JX 2-170 Q10 NT20 (L x W x H mm Gross weight (pump + packing) 720 x 270 x 480 + BOX 149 kg (328 lb) Kg

